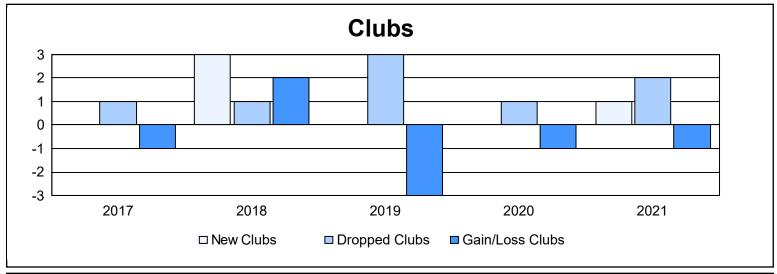
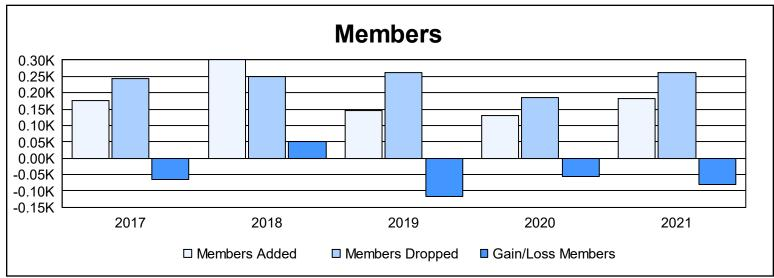
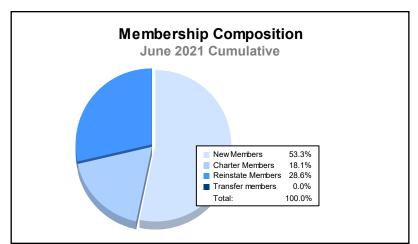
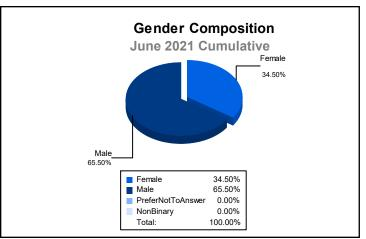
District LB 3 As of June 2021 Cumulative

Year	New Clubs	Dropped Clubs	Gain/ Loss Clubs	New Members	Charter Members	Reinstate Members	Transfer Members	Total Member Added	Total Members Dropped	Gain/ Loss Members
2016-2017	0	1	-1	171	0	6	0	177	243	-66
2017-2018	3	1	2	207	84	6	3	300	250	50
2018-2019	0	3	-3	129	6	5	5	145	262	-117
2019-2020	0	1	-1	121	3	2	3	129	185	-56
2020-2021	1	2	-1	97	33	52	0	182	263	-81
Average	1	2	-1	145	25	14	2	187	241	-54









MBR0065 Page 2 of 2 5/10/2022 2:53:48AM